Morgan Stanley

Morgan Stanley Fixed Income Investor Presentation

As of November 21, 2024

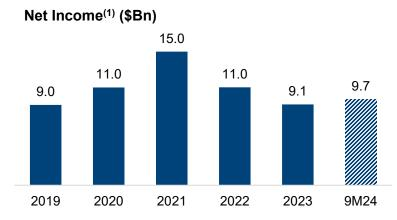
Notice

The information provided in this presentation may include certain non-GAAP financial measures. The definition of and/or reconciliation of such measures to the comparable U.S. GAAP figures are included in this presentation, or in the Company's Annual Report on Form 10-K ('Form 10-K'), Definitive Proxy Statement, Quarterly Reports on Form 10-Q and the Current Reports on Form 8-K, as applicable, including any amendments thereto, which are available on www.morganstanley.com.

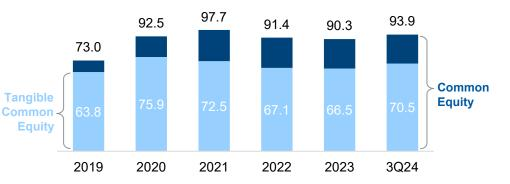
This presentation may contain forward-looking statements including the attainment of certain financial and other targets, objectives and goals. You are cautioned not to place undue reliance on forwardlooking statements, which speak only as of the date on which they are made, which reflect management's current estimates, projections, expectations, assumptions, interpretation or beliefs and which are subject to risks and uncertainties that may cause actual results to differ materially. The Company does not undertake to update the forward-looking statements to reflect the impact of circumstances or events that may arise after the date of forward-looking statements.

For a discussion of risks and uncertainties that may affect the future results of the Company, please see the Company's most recent Annual Report on Form 10-K, Quarterly Reports on Form 10-Q and Current Reports on Form 8-K, as applicable, which are available on www.morganstanley.com. This document is not an offer to buy or sell any security.

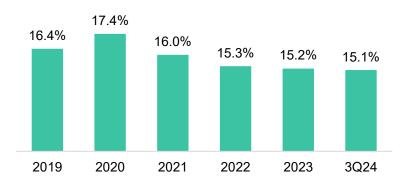
Strong Capital Position



Common Equity (\$Bn)



Standardized Common Equity Tier 1 Ratio (%)⁽²⁾

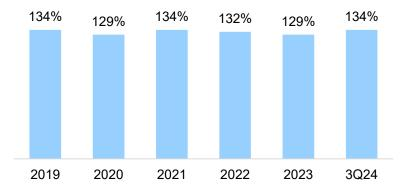


Supplementary Leverage Ratio (%)⁽²⁾⁽³⁾

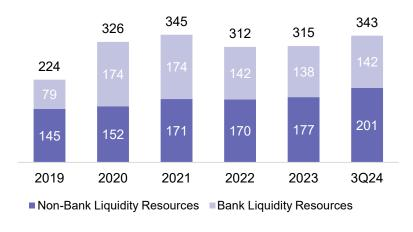


Strong Liquidity Position

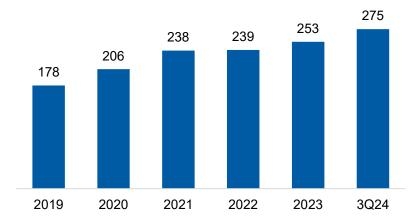
Liquidity Coverage Ratio⁽¹⁾ (%)



Average Total Liquidity Resources⁽³⁾ (\$Bn)

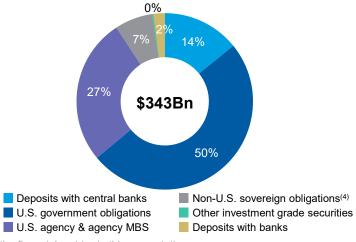


Average Eligible High Quality Liquid Assets⁽²⁾ (\$Bn)

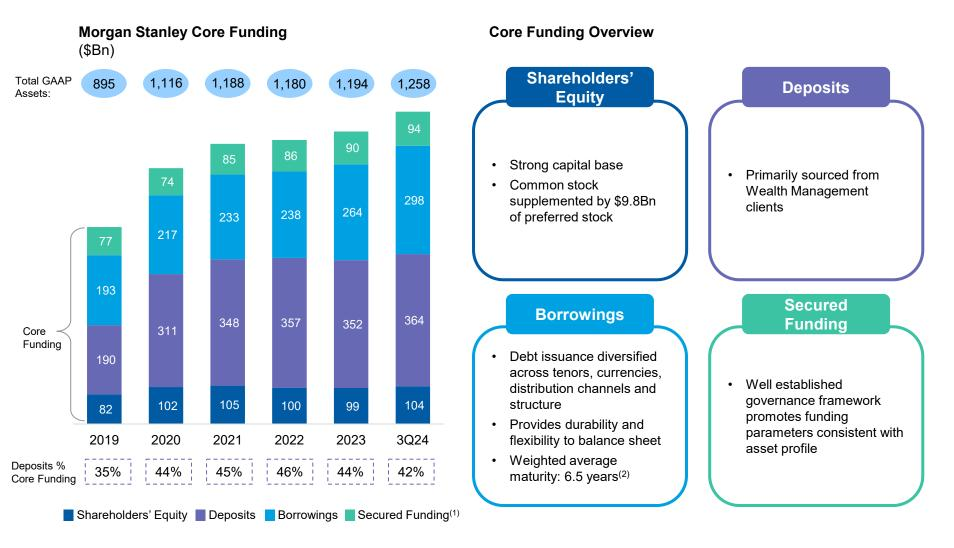


Liquidity Resources Composition⁽³⁾ (%)

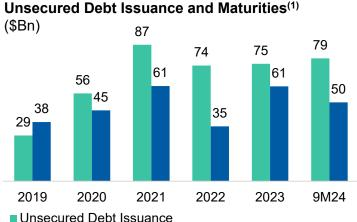
Average Daily Balance for three months ended 9/30/24



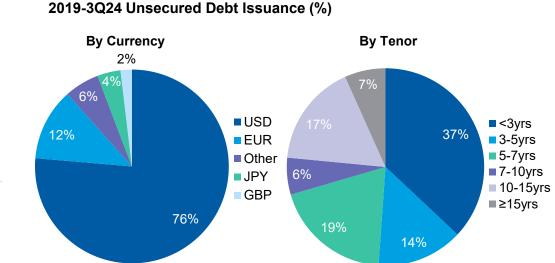
Diversified and Durable Funding Mix



Unsecured Borrowings: Diversified and Durable Funding Structure



Unsecured Debt Maturities, Retirements, and Calls

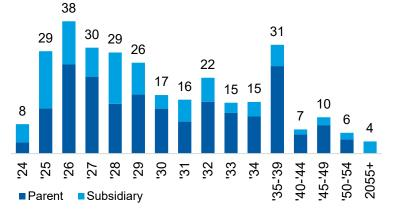


Total Loss-Absorbing Capacity (TLAC)

As of 3Q24 | (\$Bn)

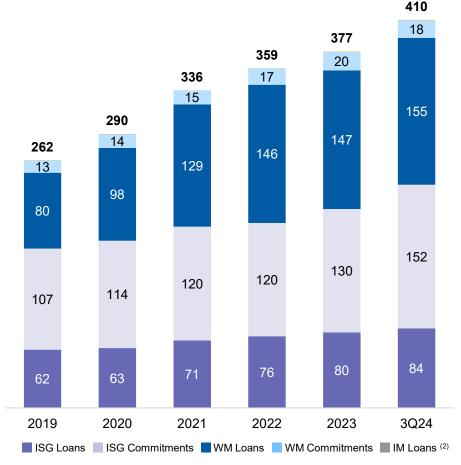
	Required Ratio ⁽³⁾	Actual Ratio
External TLAC as % of RWA	21.5%	53.7%
External TLAC as a % of leverage exposure	9.5%	17.5%
Eligible LTD as a % of RWA ⁽⁴⁾	9.0%	34.5%
Eligible LTD as a % of leverage exposure ⁽⁴⁾	4.5%	11.3%

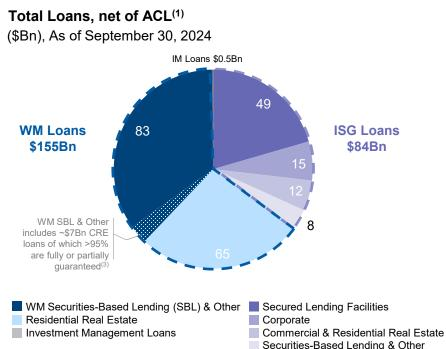
Unsecured Debt Maturity Profile⁽²⁾ As of 3Q24 | (\$Bn)



High Quality Lending Portfolio with Disciplined Growth

Total Loans and Lending Commitments⁽¹⁾ (\$Bn), Net of ACL





9M24 Net Charge-offs(4)0.07%3Q24 Nonaccrual Loans(5)0.4%3Q24 Allowance for Credit Losses(6)0.5%

Credit Ratings

As of November 21, 2024

	Moody's	S&P	Fitch
Morgan Stanley			
Outlook	Stable	Stable	Stable
Long-Term	A1	A-	A+
Short-Term	P-1	A-2	F1
Subordinated Debt	Baa1	BBB+	A-
Preferred Stock	Baa3	BBB-	BBB
Morgan Stanley Bank, N.A.			
Outlook	Stable	Stable	Stable
Long-Term	Aa3	A+	AA-
Morgan Stanley Private Bank, N.A.			
Outlook	Stable	Stable	Not Rated
Long-Term	Aa3	A+	

End Notes

This presentation may include certain metrics, including non-GAAP financial measures, which we believe to be useful to us, investors, analysts and other stakeholders by providing further transparency about, or an additional means of assessing, our financial condition and operating results. The End Notes are an integral part of our presentations and other communications.

For additional information, refer to the Definition of U.S. GAAP to Non-GAAP Measures, Definitions of Performance Metrics and Terms, Supplemental Quantitative Details and Calculations (includes reconciliation of GAAP to non-GAAP), and Legal Notice in the Morgan Stanley Third Quarter 2024 Financial Supplement included in the Current Report on Form 8-K dated October 16, 2024, or to the Company's most recent Annual Report on Form 10-K and Quarterly Reports on Form 10-Q.

Morgan Stanley closed its acquisition of E*TRADE on October 2, 2020, impacting annual comparisons for the Firm and Wealth Management, and closed its acquisition of Eaton Vance on March 1, 2021, impacting annual and period comparisons for the Firm and Investment Management.

End Notes (Continued)

These notes refer to the financial metrics presented on slide 3.

- 1. Net Income Applicable to Morgan Stanley.
- 2. For further information, refer to 'Regulatory Requirements' on pages 24-28 in the Firm's Quarterly Report on Form 10-Q for the period ended September 30, 2024.
- At December 31, 2020, our SLR reflects the impact of a Federal Reserve interim final rule that was in effect until March 31, 2021. For further information, see "Liquidity and Capital Resources— Regulatory Requirements" on Form 10-Q for the period ended September 30, 2024.

These notes refer to the financial metrics presented on slide 4.

- Represents average daily balance for the three months ended September 30, 2024. The Firm's U.S. LCR calculations are based on our current understanding of the U.S. LCR and other factors, which may be subject to change as the Firm receives additional clarification and implementation guidance from regulators relating to the U.S. LCR, and as the interpretation of the U.S. LCR evolves over time.
- 2. Represents average daily balance for the three months ended September 30, 2024. Under the LCR rule, Eligible HQLA is calculated using weightings and excluding certain HQLA held in subsidiaries.
- 3. Represents average daily balance for the three months ended September 30, 2024. In the first quarter of 2020, the Firm changed its internal measure of liquidity from the Global Liquidity Reserve to Liquidity Resources, which is more closely aligned with the regulatory definition of HQLA. Daily average balances for 2019-3Q24 represent the Firm's new internal Liquidity Resources measure.
- 4. Primarily composed of unencumbered French, U.K., Japanese, Italian, Spanish, and German government obligations.

These notes refer to the financial metrics presented on slide 5.

- 1. Secured funding is comprised of securities sold under agreements to repurchase, securities loaned and other secured financings.
- 2. Weighted average maturity only includes borrowings with original maturities greater than one year.

These notes refer to the financial metrics presented on slide 6.

- 1. Unsecured Debt includes senior unsecured debt, subordinated debt and structured notes.
- 2. Unsecured Debt balances represent current notional values.
- 3. Required ratios are inclusive of applicable buffers.
- 4. Consists of TLAC-eligible LTD reduced by 50% for amounts of unpaid principal due to be paid in more than one year but less than two years from the balance sheet date.

These notes refer to the financial metrics presented on slide 7.

- 1. Includes loans held for investment net of ACL, loans held for sale and fair value loans.
- 2. IM Loans for years ending 2019, 2020, 2021, 2022, 2023 and 3Q24 were \$0.28Bn, \$0.44Bn, \$0.14Bn, \$0.22Bn, \$0.46Bn, and \$0.51Bn, respectively.
- 3. As of September 30, 2024, loans against commercial real estate properties totaled \$7.4Bn (net of ACL) within the Wealth Management business and are included within "WM Securities-Based Lending (SBL) & Other". At both September 30, 2024, and December 31, 2023, greater than 95% of the commercial real estate loans balance in the Wealth Management business segment benefited from full or partial guarantees from high or ultra-high net worth clients.
- 4. Represents gross charge-offs net of recoveries divided by total average loans held for investment before ACL for the nine months ended September 30, 2024.
- 5. Represents total nonaccrual loans held for investment, which are loans that are 90 days or more past due, as a percentage of total held for investment loans as of September 30, 2024.
- 6. Represents allowance for credit losses for loans as a percentage of total loans held for investment for the period ending September 30, 2024.

Morgan Stanley

Morgan Stanley Fixed Income Investor Presentation

As of November 21, 2024