HIGH QUALITY, HGHLY ACCESSIBLE HEALTHCARE FOR ALL **BOCGO**

Investor Presentation

DISCLAIMER

This presentation is being delivered solely for informational purposes. No representation or warranty, express or implied, is made by DocGo, its affiliates, or any of their respective directors, officers, shareholders, members, partners or representatives as to the accuracy or completeness of any information in this presentation. Except where otherwise indicated, this presentation speaks as of the date hereof and is necessarily based upon the information as of the date hereof, all of which is subject to change. DocGo has no obligation to update, review or reaffirm this presentation. Nothing contained in this presentation is, or shall be relied upon as, a promise or representation as to the past, present or future.

Forward Looking Statements

This presentation includes forward-looking statements within the meaning of Section 27A of the Securities Act of 1933, as amended, and Section 21E of the Securities Exchange Act of 1934, as amended, regarding among other things, the plans, strategies, outcomes, and prospects, both business and financial, of DocGo. These statements are based on the beliefs and assumptions of DocGo's management. Although DocGo believes that its plans, intentions and expectations reflected in or suggested by these forward-looking statements are reasonable, DocGo cannot assure you that it will achieve or realize these plans, intentions, outcomes, results or expectations. Forward-looking statements are inherently subject to substantial risks, uncertainties and assumptions, many of which are beyond DocGo's control, and which may cause DocGo's actual results or outcomes, or the timing of results or outcomes, to differ materially from those contained in DocGo's forward-looking statements. Accordingly, you should not place undue reliance on such statements of historical fact are forward-looking. Forward-looking statements is of operations, services and products, including DocGo's geographic expansion; DocGo's margin normalization initiative; new and existing contracts and back(bg; M&A activity; workforce growth; leadership transitions; cash position; DocGo's share repurchase program; expected impacts of macroeconomic factors, including inflationary pressure, general economic slowd own or a recession, rising interest rates, foreign exchange and rylum seekers; expected impacts of geopolitical instability, including the conflict in Israie and surrounding areas and rising tensions between mainland China and Taiwar; DocGo's competitive position and opportunities, including its ability to realize the benefits from its operating model; DocGo's ability to improve gross margins; cost-containment measures; legislative and regulatory actions; the impact of legal proceedings and compliance risk; the impact on DocGo's business and regulatory actions

In addition, statements preceded by "we believe" and similar statements reflect DocGo's beliefs and opinions on the relevant subject. These statements are based on information available to DocGo as of the date of this presentation, and, while DocGo believes that information provides a reasonable basis for these statements, that information may be limited or incomplete. DocGo's statements should not be read to indicate that DocGo has conducted an exhaustive inquiry into, or review of, all relevant information. These statements are inherently uncertain, and investors are cautioned not to unduly rely on these statements.

The forward-looking statements made in this presentation are based on events or circumstances as of the date on which the statements are made. DocGo undertakes no obligation to update any forward-looking statements made in this presentation to reflect events or circumstances after the date of this presentation or to reflect new information or the occurrence of unanticipated events, except as and to the extent required by law. DocGo may not actually achieve the plans, intentions, or expectations disclosed in its forward-looking statements. DocGo's forward-looking statements do not reflect the potential impact of any future acquisitions, mergers, dispositions, joint ventures, or investments.

Non-GAAP Financial Information

This presentation includes references to financial measures that are calculated and presented on the basis of methodologies other than in accordance with generally accepted accounting principles in the United States of America ("GAAP"), such as Adjusted Earnings Before Interest, Tax, Depreciation and Amortization ("Adjusted EBITDA") and adjusted gross margin. DocGo has provided this non-GAAP financial information, which is not calculated or presented in accordance with GAAP, as information supplemental and in addition to the financial measures presented in this presentation that are calculated and presented in accordance with GAAP. Such non-GAAP financial measures should not be considered superior to, as a substitute for or alternative to, and should be considered in conjunction with, the GAAP financial measures presented in this presentation. The non-GAAP financial measures in this presentation may differ from similarly titled measures used by other companies. A reconciliation of certain of these non-GAAP financial measures can be found in the Appendix to this presentation.

Market and Industry Data

Market data and industry data used throughout this presentation is based on information derived from third party sources, the knowledge of the DocGo management team regarding its industries and businesses and the DocGo management team's good faith estimates. While management of DocGo believes that the third party sources from which market and industry data has been derived are reputable, DocGo has not independently verified such market and industry data, and you are cautioned not to give undue weight to such market and industry data.

DOCGO: LEADING PROVIDER OF TECHNOLOGY-ENABLED MOBILE HEALTHCARE

ABOUT DOCGO

- DocGo is a mobile health company that provides services in 29 US states and across the UK
- The company brings healthcare services to patients where and when they need it in the home, office or via a fleet of ~1,000 mobile units in the field
- Delivery of both mobile health and medical transport services are managed logistically by DocGo's proprietary software platform supporting highly efficient and cost-effective delivery of healthcare
- Q3 2024 revenues of \$138.7 million with \$4.5 million in Net Income and \$17.9 million in Adjusted EBITDA^(a)
- Issued 2025 revenue guidance of \$410 \$450 million and an Adjusted EBITDA^(a) margin of 8% 10%



(a) Adjusted EBITDA is a non-GAAP measure, defined as earnings before interest income, interest expense, taxes, depreciation, amortization, stock-based compensation and certain other non-recurring expenses. See the Appendix for a reconciliation of Adjusted EBITDA to the most comparable GAAP measure. We have not reconciled our Adjusted EBITDA outlook to the most comparable GAAP outlook (net income) because it is not possible to do so without unreasonable efforts due to the uncertainty and potential variability of reconciling items, which are dependent on future events and often outside of management's control and which could be significant.

MOBILE HEALTH OFFERINGS

Tailored programs create value for key segments and help keep patients out of the hospital



> (

- Urgent care for low-income communities
- Migrant-related care programs
- Homeless shelter and street-side medicine programs
- Population and behavioral health initiatives





- Care gap closure programs
- At-home urgent care
- Hospital readmission reduction programs





- Medical transportation
- Pre/post-surgical programs
- Emergency department readmission reduction programs
- Remote patient monitoring



- Medical services at sports arenas
- Employee health at convention centers
- Medical standby at concerts and film shoots

DOCGO CLINICAL DELIVERY OF SERVICES

DocGo offers a wide variety of services from traditional EMS to mobile urgent care to higher acuity medical services

Proven unit economic model utilizes lower-cost health care staff for onsite visits, directed by higher-cost APPs connected virtually via telehealth

CLINICAL SERVICES

TYPICAL Services Utilized

- Chronic Care Management
- Episodic Care
- Inoculations
- Primary/Preventive Care
- Patient Transport
- Prescriptions
- Remote Patient Monitoring
- Urgent Care
- ...and more

SERVICE DELIVERY



- Certified Medical Assistant
- Emergency Medical Technician
- Licensed Practical Nurse
 - Paramedic



- Licensed Medical Physician
- Physician Assistant
- Nurse Practitioner
- Registered Nurse







Flexible, turnkey solutions for ongoing health management and care gap closure



Intelligent use of appropriately-skilled healthcare professionals creates efficiency with quality care



Common procedures executed at fraction of average industry cost

DOCGO'S PROPRIETARY TECH PLATFORM

COMPREHENSIVE SOLUTION FOR MOBILE HEALTH CARE

2 min

EASY ORDERING

Digital requesting via Web, Mobile, EMR integrations including Epic, and partnerready APIs



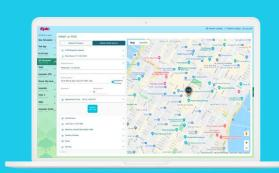
24/7

TOTAL TRANSPARENCY

Integrated systems provide real-time updates to hospital staff, providers, patients, and family members

DIGITAL ACCESS

Mobile Apps for patient to provider messaging and toll-free access to phonebased support





Our digital platform is integrated with industry standard EHRs and provides a seamless care logistics experience throughout the patient journey

MODERN ARCHITECTURE AND DESIGN

EHR INTEGRATION

Integrated with leading EHRs to enhance value and ease adoption of DocGo services



PROPRIETARY TECHNOLOGY AND UX

- DocGo's technology platform and self-service UIs facilitate service delivery and results data
- Proprietary fleet management (CAD) system with dynamic routing and Google traffic integration

PATIENT-FACING MOBILE APP

 DocGo On-Demand for iOS and Android provides instant booking of health care visits, care team messaging, and access to results

SHARELINK[™]

ShareLink[™] technology provides hospitals, patients and their caregivers real-time vehicle location, accurate ETAs and peace of mind

HIPAA COMPLIANT AND ISO 27001 CERTIFIED TECH


 Designed for managing sensitive healthcare data, with application infrastructure certification

ENGAGED CLINICIANS DELIVERING BETTER CARE

THOUSANDS OF HIGHLY TRAINED CLINICIANS

Mobile clinicians consisting of

- LPNs
- Paramedics
- EMTs
- RNs, PAs, NPs, MDs



BENEFITS OF DOCGO'S MODEL INCLUDE

- Improved patient care
- Improved loyalty to company
- Improved insurance rates

- Improved employee Net Promoter Score
- Improved facility Net Promoter Score

EXCEPTIONAL EMPLOYEE BENEFITS INCLUDING

- Competitive base pay
- Heavy investment in training
- Medical insurance
- Performance bonus
- 401(k)
- DocGo Employee Equity Incentive Program

	indeed	glassdoor			
DOCGO	4.4 ****	4.4 ★★★★★			
⊕ one medical	3.4 ****	3.3 *****			
dispatchhealth	2.7 ****	2.9 ****			
OAK STREET HEALTH	2.5 ****	3.6 ****			
:: Carbon Health	2.7 ****	3.0 ****			

Ratings as of August 2024

SEGMENT OVERVIEW MOBILE HEALTH

- Mobile Health represented approximately 65% of revenues during the quarter ended September 30, 2024
- DocGo typically charges a fixed rate per day, per vehicle and per clinician, mitigating volume-based revenue and margin risk
- Ability to deliver quality care at lower cost due to on-site LPN / remote APP combination
- Population health programs that provide medical health, behavioral health, case management and additional services for municipalities
- Contract terms tend to be one year with auto renew feature for municipal contracts, 2-3 years for state programs and 3+ years for federal contracts
- Help prevent unnecessary hospital visits with ED avoidance programs estimated to have saved our customers over \$167M in 2023
- Significant customers include the NYC Health + Hospitals, Jefferson Health, and major national insurance payers



TOTAL ADDRESSABLE MARKET \$265 BILLION*

*US At Home Care. Sources: McKinsey "Telehealth: A quarter trillion-dollar post COVID-19 reality?" (report published 5/29/20), and, McKinsey "From facility to home: How healthcare could shift by 2025" (report published February 2022)

SEGMENT OVERVIEW MEDICAL TRANSPORTATION

- Medical Transportation represented approximately 35% of revenues during the quarter ended September 30, 2024
- Provide non-emergency medical transport between clinical settings and/or patient's residences
- Insurance/Medicare/Medicaid and facility pay
- Transitioning legacy "fee for service" contracts to more lucrative leased hour contracts that provide greater financial predictability, approximately \$1,500 per day for dedicated two-person crew and ambulance
- Significant opportunity to cross-sell mobile health services
- Major customers include NYC Health + Hospitals, NHS England, Northwell, Main Line Health



TOTAL ADDRESSABLE MARKET \$7-\$13 BILLION*

*Source: US, Ambulance Only. Management estimates.

ILLUSTRATIVE CUSTOMERS, PARTNERS AND PROJECTS

uchealth

TriStar

Division

ealth

HCA*

Healthcare

NYC HEALTH+

Martin Luther King, Jr.

Community Hospital

HOSPITALS

LEADING HEALTH SYSTEMS, PAYERS, CORPORATIONS AND MUNICIPALITIES

GOVERNMENT/PUBLIC









MEDICAL CARE

FRESENIUS

Catholic Health

Jefferson

mas Jefferson University

Mount Sinai

Northwell

Health[®]

OME OF SIDNEY KIMMEL MEDICAL COLLEG

hiladelphia University +

St. Catherine of

Siena Hospital





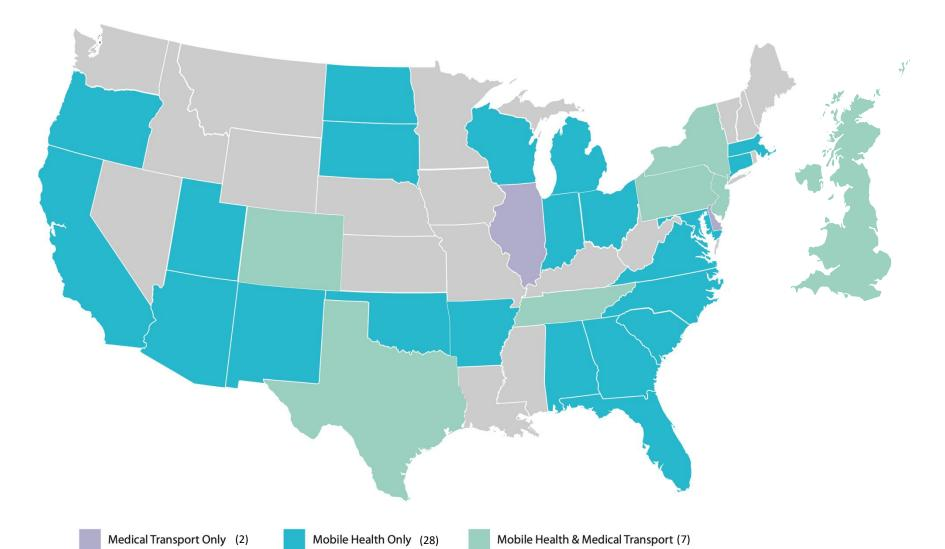
© 2024 All Rights Reserved - DocGo

OUR FOOTPRINT AND REACH

DocGo provides services in **29 US states** and the **UK**

Can facilitate clinical services in 38 states

<1% market penetration today



11

VERTICAL INTEGRATION CREATES OUR Competitive moat

PROPRIETARY TECHNOLOGY AND EMR INTEGRATIONS



Technology is the nucleus of the value proposition via a proprietary platform that utilizes dynamic optimization, patient EHR, hospital integration, and technology-based staffing

RAPIDLY DEPLOYABLE STAFF



Winning deals against competitors is attributed to rapidly deployed programs based on 'just-in-time' staffing solutions

LABORATORY LICENSE



Licensure enables the company to facilitate the collection, processing, diagnostics and follow up

CLINICAL PRACTICE GROUP



Physicians practice positions our service offering as a nimble alternative to traditional primary and urgent care

MEDICARE AND MANAGED CARE CREDENTIALS



Diverse managed care credentials developed competency for health record management and billing for services

DocGo has continued to expand its moat, preserving its value proposition by relying on technology to efficiently deploy our resources. The formulaic balance of technology and human specialty has improved DocGo's unit economics, positioning the company to disrupt both its competitors and the healthcare market overall.

Q3 2024 FINANCIAL UPDATE

Q3 2024 FINANCIAL HIGHLIGHTS

- Total revenue for the third quarter of 2024 was \$138.7 million, compared to \$186.6 million in the third quarter of 2023, a decrease of 26%. The decline was primarily due to the planned wind down of migrant-related programs.
- GAAP gross margin (which includes non-cash depreciation expenses) for the third quarter of 2024 was 33.0%, compared to 27.2% in the third quarter of 2023.
- Adjusted gross margin1 for the third quarter of 2024 was 36.0%, compared to 29.5% in the third quarter of 2023.
- Net income was \$4.5 million for the third quarter of 2024, compared to \$4.6 million in the third quarter of 2023, a decrease of 2%.
- Adjusted EBITDA1 was \$17.9 million for the third quarter of 2024, compared to \$16.7 million for the third quarter of 2023, an increase of 7%.
- As of September 30, 2024, the Company held total cash and cash equivalents, including restricted cash, of approximately \$108.5 million, compared to \$85.8 million as of June 30, 2024.

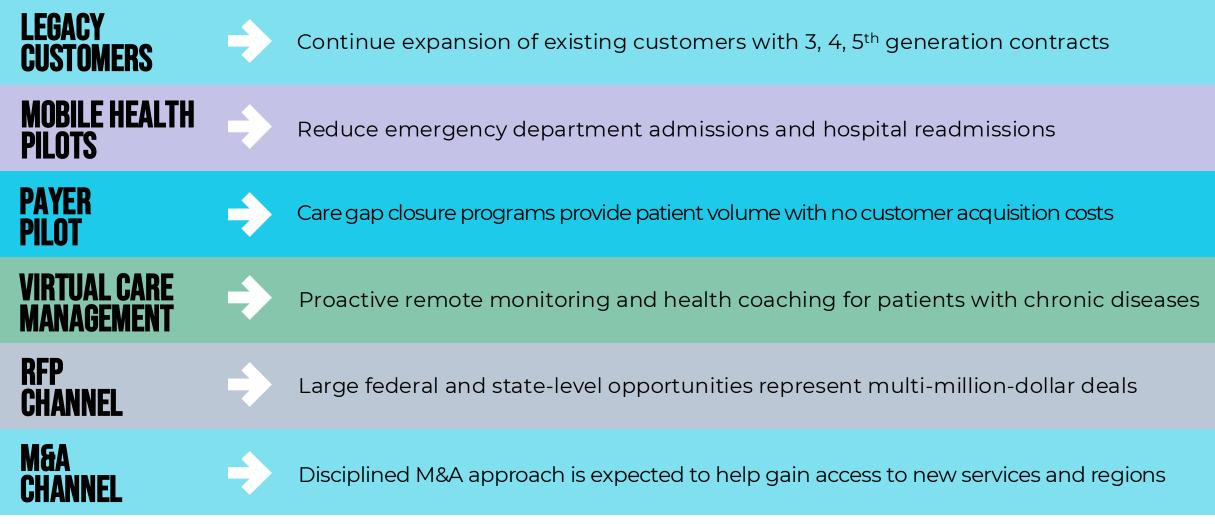
Q3 2024 BUSINESS HIGHLIGHTS

- For the second consecutive quarter, the Company more than doubled the number of patients assigned by its insurance partners for care gap closure services when compared to the end of the prior quarter, and is now in excess of 500,000.
- Significantly expanded the Company's geographic footprint across the west coast in support of its care gap closure programs, which will enhance healthcare access for hundreds of thousands of Medicaid recipients in California.
- Driven by demonstrating an over 50% reduction in hospital readmissions for L.A. Care - a major California payer with 2.5 million members - the Company signed a contract expansion to extend its transitional care services, add care gap closure services, and help manage some of the payer's most complex, high-risk member population.
- Healthcare visionary Dr. Stephen K. Klasko joined the Board of Directors as Chair. Dr. Klasko was previously CEO of Jefferson Health.
- Secured \$4 million contract extension to continue providing vital 911 basic life support services for Atlantic City, New Jersey.
- Signed a new contract to facilitate in-home medical services for members of Firefly Health, an employer-focused health plan provider.

⁽a) Adjusted gross margin and Adjusted EBITDA are non-GAAP measure. See Appendix for reconciliations to the most comparable GAAP measures.

GROWTH DRIVERS

DocGo's growth strategy will be fueled by the following key components



EXPERIENCED LEADERSHIP TEAM

LEE BIENSTOCK

Chief Executive Officer




- Joined DocGo in March 2022 as Chief Operating Officer
- Promoted to President in January 2023, and CEO in September 2023
- Spent 10 years at Google, where he most recently served as Global Head of Enterprise Partnerships for Devices and Services
- MBA from the Wharton School



Chief Financial Officer and Treasurer



CEO, Clinical Practice Group



- Joined DocGo in January 2020 as CFO of Ambulnz Holdings, LLC
- Promoted to CFO of DocGo Inc. in January 2023, and Treasurer in September 2023
- More than 20 years experience as CFO in various companies including telecom and insurance industries
- Joined DocGo in October 2022 as CEO of Clinical Practice Group
- Board Certified in Internal Medicine
- Former Medical Director of Developmental Disabilities Institute
- Over 20 years experience in private practice
- Nationally recognized lecturer on telemedicine and patient care for underserved populations

Andre Oberholzer EVP of Strategy

Ely Tendler General Counsel

Stephen Sugrue Chief Compliance Officer

Hawk Newton Chief Technology Officer

Rosemarie Milano SVP, Human Resources

Ahron Weiner Chief Marketing Officer

KEY TAKEAWAYS



2025 revenue guidance of \$410 - \$450 million and an Adjusted EBITDA^(a) margin of 8% - 10%



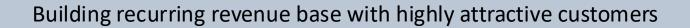
Cash flow from operations for calendar 2024 expected to be \$80-\$90 million



Defensible competitive technology advantage and vertical integration



Unique value proposition to healthcare systems and patients





Mission-driven company with world-class management team



1. Adjusted EBITDA is a non-GAAP measure. We have not reconciled our Adjusted EBITDA outlook to the most comparable GAAP outlook (net income) because it is not possible to do so without unreasonable efforts due to the uncertainty and potential variability of reconciling items, which are dependent on future events and often outside of management's control and which could be significant.

WHERE HOMEBOUND PATIENTS BENEFIT FROM ONSITE TREATMENT, WE GO. WHERE LONG WAITS IN BUSY Emergency rooms do more harm than good, we go. Where underserved populations need Better care, we go. Where basic telehealth providers stop, we go. and when all reason Says it can't be done, leave well enough alone and quit while you're ahead, We do what our company has always done. We go.



© 2024 All Rights Reserved – DocGc

APPENDIX: RECONCILIATION OF NON-GAAP MEASURES

The table below reflects the reconciliation of net income (loss) to adjusted EBITDA for the three and six months ended September 30, 2024 compared to the same period in 2023 and the first quarter of 2024 (in millions):

	Q3			YTD			Q2
	2024	2023		2024	2023		2024
Net income (GAAP)	\$4.5	\$4.6		\$21.0	\$2.0		\$5.9
(+) Net interest expense (income)	\$0.5	(\$0.3)		\$1.4	(\$1.6)		\$0.5
(+) Income tax	\$4.5	\$4.5		\$13.3	\$2.0		\$3.7
(+) Depreciation & amortization	\$4.2	\$4.3		\$12.6	\$11.8		\$4.2
(+) Other (income) expense	\$0.6	(\$0.1)		\$0.4	\$1.1		\$0.0
EBITDA	\$14.3	\$13.0		\$48.7	\$15.3		\$14.3
(+) Non-cash stock compensation	\$3.2	\$3.4		\$9.8	\$15.2		\$2.6
(+) Non-recurring expense	\$0.4	\$0.3		\$0.7	\$1.0		\$0.3
Adjusted EBITDA	\$17.9	\$16.7		\$59.2	\$31.5		\$17.2
Total revenue	\$138.7	\$186.6]	\$495.1	\$238.5]	\$192.1
Pretax income margin	6.5%	4.9%		6.9%	1.7%		5.0%
Net margin	3.2%	2.5%		4.2%	0.8%		3.1%
Adjusted EBITDA margin	12.9%	8.9%		12.0%	13.2%		9.0%

The table below reflects the reconciliation of GAAP gross margin and adjusted gross margin for the three and six months ended September 30, 2024 compared to the same period in 2023:

	(23	YTD	YTD (Sept)		
	2024	2023	2024	2023		
Revenue	\$138,684,814	\$186,552,910	\$495,722,059	\$425,042,373		
Cost of revenue (exclusive of depreciation and			55 <u>52</u> 7 <u>52</u> 5			
amortization, which are shown separately below)	(88,764,282)	(131,502,046)	(322,645,933)	(296,346,420)		
Depreciation and amortization	(4,177,534)	(4,336,267)	(12,561,973)	(11,816,657		
GAAP gross profit	45,742,998	50,714,597	160,514,153	116,879,296		
Depreciation and amortization	4,177,534	4,336,267	12,561,973	11,816,657		
Adjusted gross profit	49,920,532	55,050,864	173,076,126	128,695,953		
GAAP gross margin	33.0%	27.2%	32.4%	27.5%		
Adjusted gross margin	36.0%	29.5%	34.9%	30.3%		