

4 December 2024

## **Monthly Statistics November 2024**

(non-IFRS, preliminary, non-audited)

In November, approx. 42,700 new Customer Accounts were opened at flatexDEGIRO, bringing the total customer base to 3.030 million.

Assets under Custody amounted to EUR 70.59 billion at the end of the month, including EUR 66.62 billion of Securities and EUR 3.97 billion of Cash deposits.

The Margin Loan Book amounted to EUR 1.14 billion.

flatexDEGIRO customers settled 5.79 million transactions, with 72% of all transactions relating to Cash Products (Stocks, Bonds, etc.).

## flatexDEGIRO Monthly Statistics November 2024 (non-IFRS, preliminary, unaudited)

		Oct 24	Nov 24	Change M/M	Nov 23	Change Y/			
Customer Accounts									
Customer accounts end of month	in m	2.991	3.030	1%	2.672	13%			
New customer accounts	in k	36.0	42.7	19%	23.9	79%			
Assets Under Custody (AUC)									
Total AUC	in EUR bn	65.62	70.59	8%	49.16	44%			
- thereof Securities	in EUR bn	61.89	66.62	8%	45.94	45%			
- thereof Cash	in EUR bn	3.73	3.97	6%	3.22	23%			
Margin Loan Book	in EUR bn	1.14	1.14	0%	0.93	22%			
Trading									
Trading Days*		23	20	-13%	21	-5%			
Settled Transactions	in m	5.57	5.79	4%	4.38	32%			
Share of Cash Products (Stocks, Bonds, etc)		70%	72%	3%	74%	-3%			
Share of ETF & Funds		23%	21%	-9%	17%	24%			
Daily Average Revenue Trades (DARTs)	in m	0.242	0.289	19%	0.209	39%			

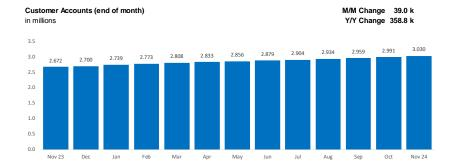
<sup>\*</sup> excluding days on which exchanges in DE/NL/US are closed

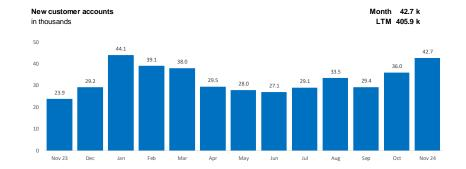
## For further information, please contact

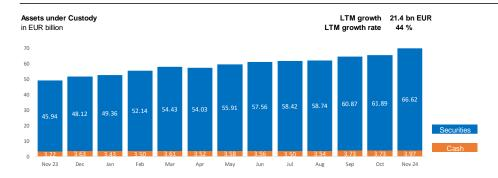
Achim Schreck
Head of IR & Corporate Communications
+49 160 9277450
achim.schreck@flatexdegiro.com

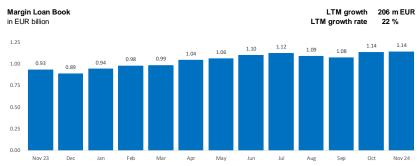
Laura Hecker Investor Relations +49 160 3064404 laura.hecker@flatexdegiro.com

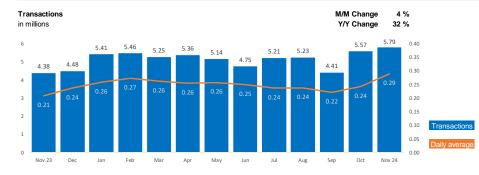
## flatex DEGIRO

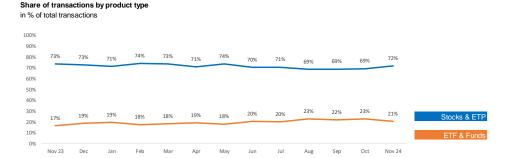












non-IFRS, preliminary, unaudited

 $^{\star}$  delta to 100% due to other products such as Options, Futures and CFDs



flatexDEGIRO Monthly Statistics for November 2024 (non-IFRS, preliminary, unaudited)

		2024		Change	hange Last 13 Months										Change			
		Oct	Nov	Month-on-Month	Nov 23	Dec	Jan	Feb	Mar	Apr	May	Jun	Jul	Aug	Sep	Oct	Nov 24	Year-on-Year
Customer Accounts																		
Customer accounts end of month	in m	2.991	3.030	1%	2.672	2.700	2.739	2.773	2.808	2.833	2.856	2.879	2.904	2.934	2.959	2.991	3.030	13%
New customer accounts	in k	36.0	42.7	19%	23.9	29.2	44.1	39.1	38.0	29.5	28.0	27.1	29.1	33.5	29.4	36.0	42.7	79%
Assets Under Custody (AUC)																		
Total AUC	in EUR bn	65.62	70.59	8%	49.16	51.75	52.79	55.64	58.04	57.55	59.48	61.11	61.91	62.28	64.60	65.62	70.59	44%
- thereof Securities	in EUR bn	61.89	66.62	8%	45.94	48.12	49.36	52.14	54.43	54.03	55.91	57.56	58.42	58.74	60.87	61.89	66.62	45%
- thereof Cash	in EUR bn	3.73	3.97	6%	3.22	3.63	3.43	3.50	3.61	3.52	3.58	3.56	3.50	3.54	3.73	3.73	3.97	23%
Margin Loan Book	in EUR bn	1.14	1.14	0%	0.93	0.89	0.94	0.98	0.99	1.04	1.06	1.10	1.12	1.09	1.08	1.14	1.14	22%
Trading																		
Trading Days*		23	20	-13%	21	19	21	20	20	21	20	19	22	22	20	23	20	-5%
Settled Transactions	in m	5.57	5.79	4%	4.38	4.48	5.41	5.46	5.25	5.36	5.14	4.75	5.21	5.23	4.41	5.57	5.79	32%
Share of Cash Products (Stocks, Bonds, etc)		70%	72%	3%	74%	74%	72%	75%	74%	72%	74%	71%	71%	69%	70%	70%	72%	-3%
Share of ETF & Funds		23%	21%	-9%	17%	19%	19%	18%	18%	19%	18%	20%	20%	23%	22%	23%	21%	24%
Daily Average Revenue Trades (DARTs)	in m	0.242	0.289	19%	0.209	0.236	0.258	0.273	0.263	0.255	0.257	0.250	0.237	0.238	0.221	0.242	0.289	39%

<sup>\*</sup> excluding days on which exchanges in DE/NL/US are closed