

# NCC LIMITED

**INVESTOR PRESENTATION** 

May 15, 2024



#### **Disclaimer**

This presentation contains certain forward looking statements concerning NCC's future business prospects and business profitability, which are subject to a number of risks and uncertainties and the actual results could materially differ from those in such forward looking statements. The risks and uncertainties relating to these statements include, but are not limited to, risks and uncertainties regarding fluctuations in earnings, our ability to manage growth, competition (both domestic and international), economic growth in India and ability to attract and retain highly skilled professionals, time and cost over runs on contracts, our ability to manage operations, government policies and actions with respect to investments, fiscal deficits, regulations, geopolitical risks and Covid 19 pandemic, interest and other fiscal costs generally prevailing in the economy etc. Past performance of the company may not be indicative of future performance. The company does not undertake to make any announcement in case any of these forward-looking statements become materially incorrect in future or update any forward looking statements made from time to time by or on behalf of the company.







# BUILDING INFRASTRUCTURE MILESTONES














#### COMPANY OVERVIEW

FINANCIALS

**PROJECTS SNAPSHOT** 

OUR VALUE PROPOSITION





**Company Overview** 

11 14

11 1

#### Tinsukia Medical College, Assam

TINSUKIA MEDICAL COLLEGE AND HOSPITAL

1

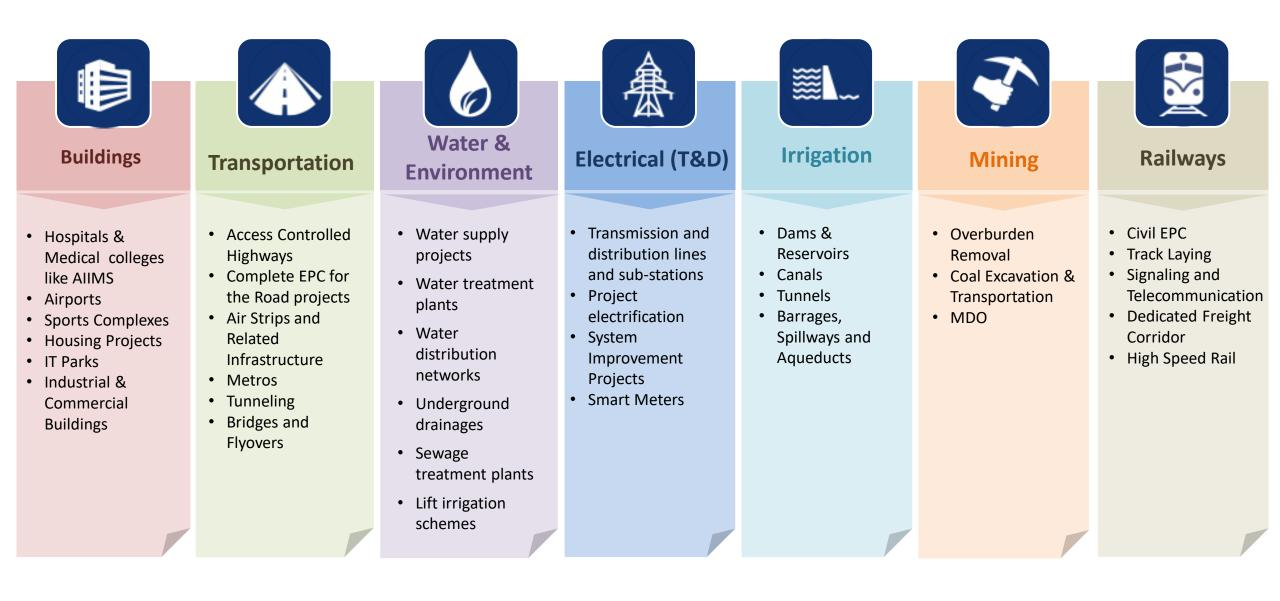
H

5

#### **Company Overview**



### **Company Overview: Business Verticals**



NCC

### **Company Overview: Group Structure**



S. No.	Particulars	FY24 Revenue Mix %
1	Construction	97.77%
	(NCC Limited, Pachhwara Coal Mining Private Limited, J Kumar NCC Private Limited and Others)	
2	Real Estate	1.80%
	(NCC Urban Infrastructure Limited)	
3	Others	0.43%
	(BOT Roads & Others)	
	Total	100.00%

### **Company Overview: Client List**





# **Financials**

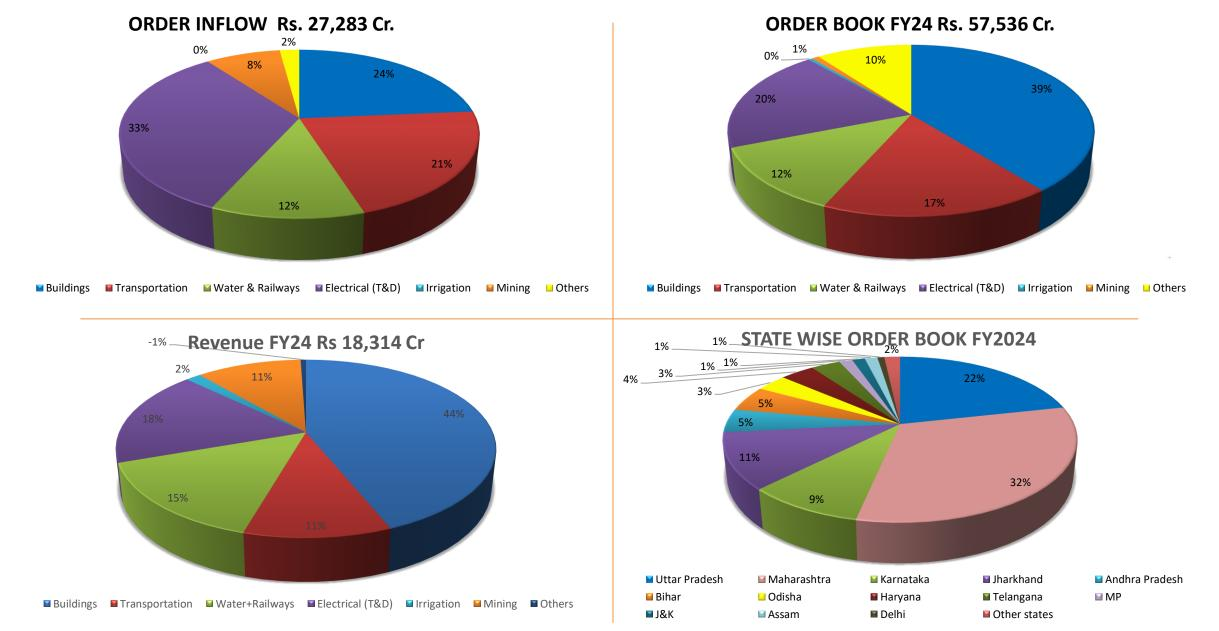
......

201

CCS International Airport, Lucknow -----

#### Financials: Order book & Revenue mix (FY24)





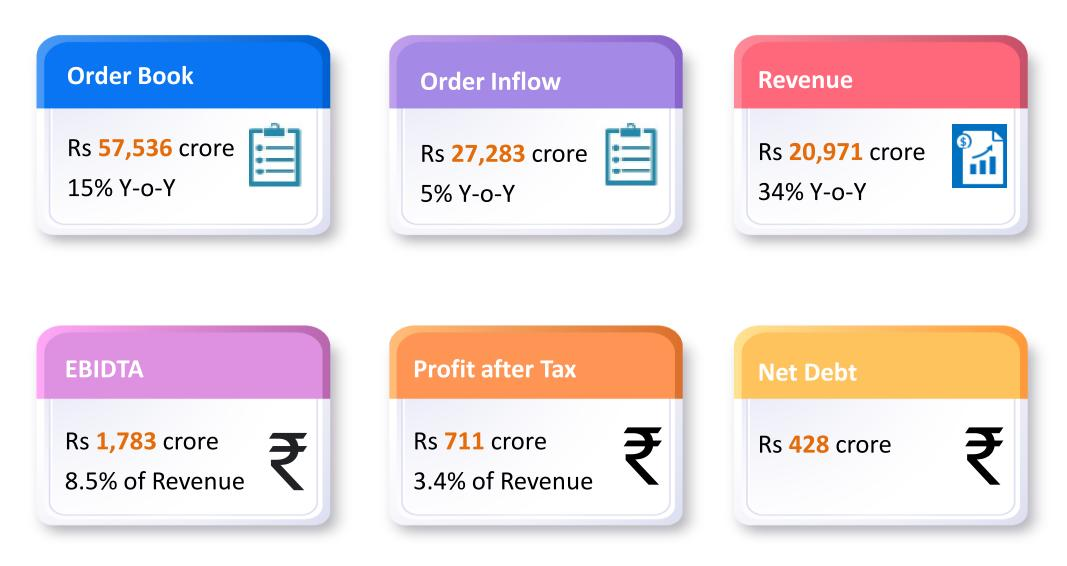


### Key Financial Nos: FY24 (Standalone)

Order Book	Revenue	EBIDTA
Rs <b>51,843</b> crore	Rs <b>18,439</b> crore 37% Y-o-Y	Rs <b>1,648</b> crore 9.0% of Revenue
Profit after Tax	Earnings per Share	Net Debt
Rs 631 crore <b>₹</b> 3.4% of Revenue	Rs 10.06	Rs 517 crore <b>₹</b>

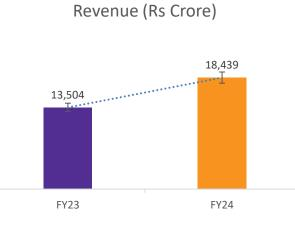


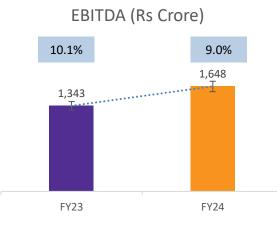
### **Key Financial Nos: FY24 (Consolidated)**

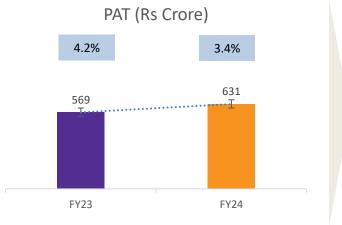


### Financials: FY24 & Q4 (Standalone)

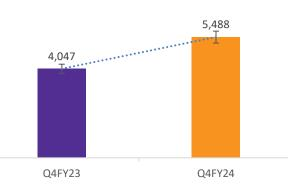
Q4 Highlights



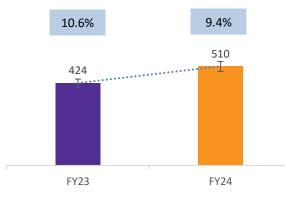


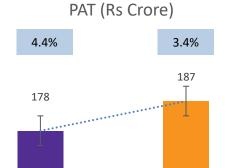


Revenue (Rs Crore)



EBITDA (Rs Crore)

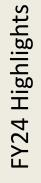




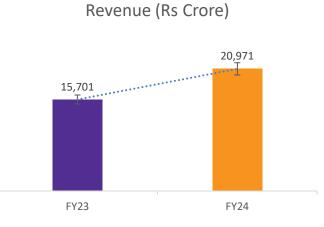
Q4FY24

Q4FY23

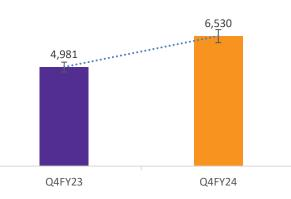
### Financials: FY24 & Q4 (Consolidated)

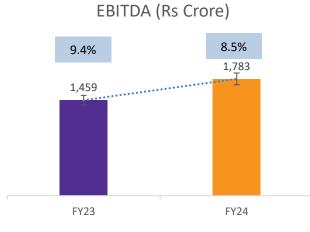


Q4 Highlights



Revenue (Rs Crore)

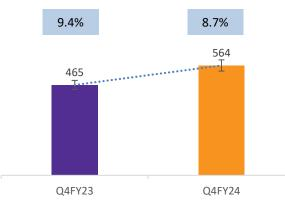




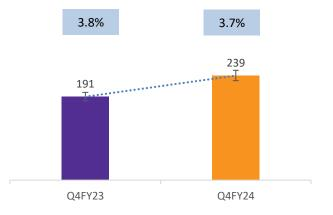
4.1% 3.4%

PAT (Rs Crore)

EBITDA (Rs Crore)



PAT (Rs Crore)

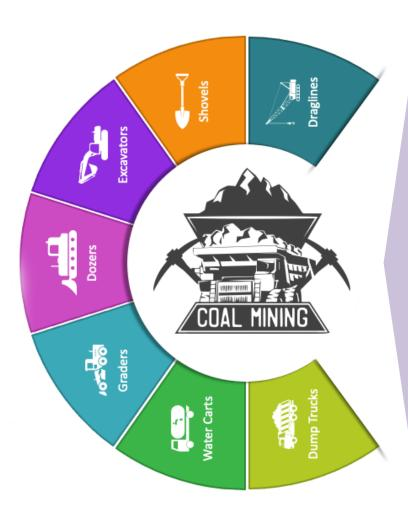


#### Standalone

**Rs.** Crores

		12months				Q4				
Particulars	Reported	Excl. Claims	Reported		Growth	Reported	Excl. Claims	Reported	Change Vol	Growth
	FY24	FY24	FY23	YoY		FY24	FY24	FY23	YoY	
Revenue	18439	18639	13504	5135	38%	5488	5488	4047	1440	36%
Gross Profit	2590	2790	2170	620	29%	771	771	634	137	22%
	14.1%	15.1%	16.3%			14.2%	14.2%	15.8%		
EBITDA	1648	1848	1343	506	38%	510	510	424	86	20%
	9.0%	10.0%	10.1%			9.4%	9.4%	10.6%		
PAT	631	837	569	268	47%	187	244	178	66	37%
	3.4%	4.5%	4.2%			3.4%	4.4%	4.4%		

### **Financials: SPV - Pachhwara Coal Mining**



Activity	Mine Developer & Operator (MDO)
Operative Since	12 Dec 2018
Presently Operating @	Pachhwara North Coal Block, Pakur District, Jharkhand
NCC Share in SPV (%)	51%
Client	West Bengal Power Development Corporation Ltd (WBPDCL)
Project Duration	30 years
Project Cost	Initial Value - Rs 30,000 crore, increased to Rs 50,000 crore at current Price
Rated Capacity	Achieved rated capacity of 15 million tonne per annum (MTPA) in FY23
Revenue (FY24)	Rs 1829 Crore
PBT (FY24)	Rs 71 Crore

### **Financials: Subsidiary Companies - NCC Urban**

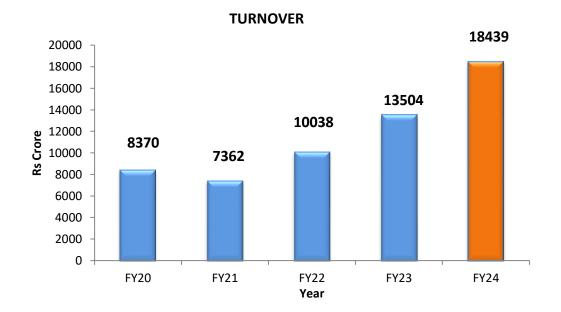
Operative Since	08 Dec 2005	(Rs Cro	ore)		
Activity	Real Estate				
Presently Operating @	Bengaluru, Hyderab Guntur, Ranchi	Bengaluru, Hyderabad, Chennai, Kochi, Guntur, Ranchi			
NCC Share (%)	80%	80%			
	Particulars	FY24	FY23		
	Revenue	389.1	369.9		
	PAT	46.7	54.5		
Financials KPI	Net worth	415	402		
	Total Debt	44	42		
	Investment by NCC	229	240	Te-LA-	

- Completed 10 million sft of built-up area.
- Under Construction 4 million sft of built-up area.
- Future Pipeline 5 million sft.

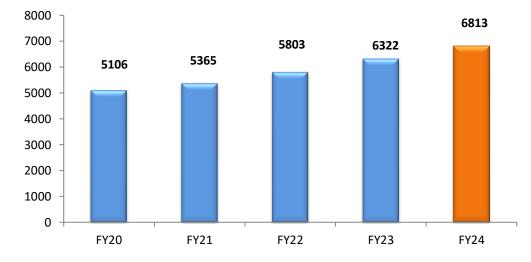
#### **Brief list of completed projects:**

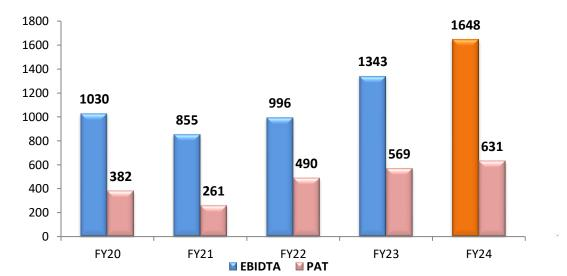
- > NCC Gardenia, Hyderabad
- > NCC Urban One, Hyderabad
- Green Province, Bengaluru
- Mayfair, Yelahanka, Bengaluru

#### **Financials: Historical (Standalone)**

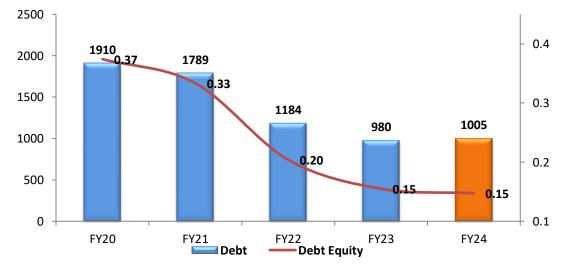


Networth





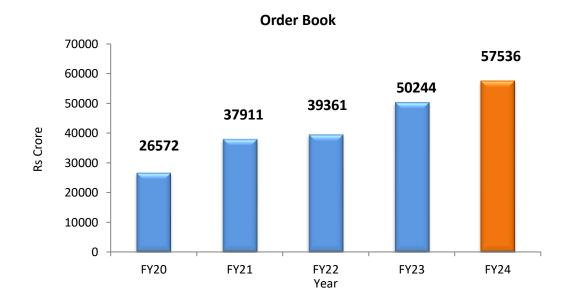
Debt & D/E Ratio

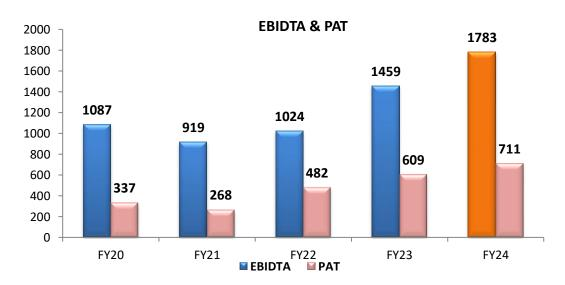


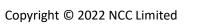
EBIDTA & PAT

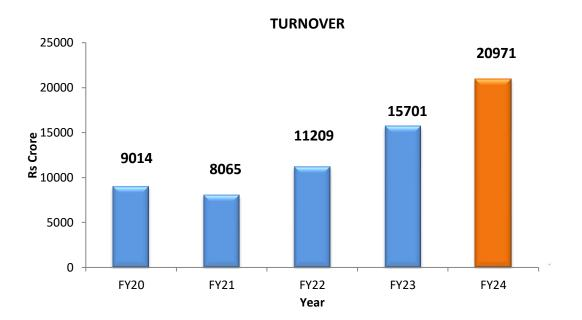
NCC

#### **Financials: Historical (Consolidated)**

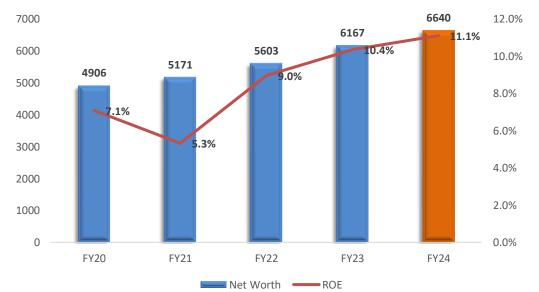








**Networth & ROE** 



# NCC



### **Financials: Significant Updates for Q4 and FY24**

- Reported highest ever Order Book, Revenue, EBITDA and Profits (Rs crore).
- > Settled major legacy issues like Sembcorp, TAQA and GEVPL.
- Entered the new segment of Smart Meters and bagged three projects worth Rs 8080 crore. Already started field trial of Smart Meters for the Bihar project. Planning to start the field trials for the Maharashtra packages next month.
- Bagged the first construction contract (TBM)of twin tunnel from Goregaon to Mulund (Mumbai) including box tunnel along with mechanical, electrical and associated works of Rs 6335 crore(excluding GST) in a joint venture. Our shares is Rs 3231 crore(excluding GST).



### **Financials: Significant Updates for Q4 and FY24**

- Fasttrack execution of the SWSM (Jal Jeevan projects) of more than Rs 6000 crore in the current financial year.
- Realized the two equity instalments (Rs 120 crore) in the current year for the vizag real estate divestment.
- > Credit Rating of the company upgrade to AA- with positive outlook.
- Low level of gross debt Rs 1005 crore( standalone) Rs 980 crore (consolidated) and net standalone debt Rs 517 crore and net consolidated debt of Rs 428 crore as of March 31<sup>st</sup>, 2024.
- Subsidiary companies contributing a PAT of Rs 51.75 crore.



# **Projects Snapshot**

Pune Metro Project



### **Projects Snapshot: Major Projects Executed**

#### AIIMS, Bilaspur District



**Pune Metro Rail** 





Ongole STP, AP





Nagpur-Mumbai Expressway










### **Projects Snapshot: Major Projects Completed**

#### Bhilwara WSP, Rajasthan



#### **IIT Patna**

#### Shakti Bhawan, Bhubaneswar



Biswa Bangla University, Bolpur, WB

#### **IIT Delhi**



#### Nandyal WTP, AP







Copyright © 2022 NCC Limited

### **Projects Snapshot: Major Projects Completed**

#### Metro Rail Project Bengaluru



IIT Ropar, Punjab



#### **CCS International Airport, Lucknow**



#### Vizianagaram Medical College, AP



#### Ramsar-Sheo WSP, Barmer, Rajasthan



#### Nalanda University, Bihar





#### **Projects Snapshot: Major Projects under Execution**

Design, supply, install & commission Advance Metering Infrastructure (AMI) in Maharashtra	5,756 Cr	Construction of Viaduct & Stations for Bangalore Metro Rail, Bangalore	2,167 Cr
Construction of One of the Largest Waste water treatment plants in Malad, Mumbai	3,833 Cr	International Trade Towers, Nauroji Nagar, New Delhi	1,652 Cr
Construction of twin tunnel from Goregaon to Khindipada, Mulund in Mumbai.	3,214 Cr	All India Institute of Medical Sciences at Awantipora, Jammu & Kashmir	1,649 Cr
Develop India International Horticulture Market at Ganaur, Sonepat, Haryana	2,199 Cr	Survey, Design, Drawings & Construction of multi group of villages water supply scheme in Agra	1,635 Cr
Residential Buildings/ Towers & Townships including O&M at Karwar, Karnataka	2,467 Cr	Mumbai Coastal Road Project North - Bangur Nagar to Mindspace Malad Interchange & GMLR Connector in Mumbai, Maharashtra	1,304 Cr
Design, supply, install & commission Advance Metering Infrastructure (AMI) in Bihar	2,324 Cr	Mine Development & Operation at Pachhwara North Coal Block in Jharkhand	3,043 Cr*

\* The value represents projected turnover for next 3 years

Successfully executed > 1000 projects

Conservative bidding strategy for long term value creation

High networth to qualify for large/ strategic projects

Strong financial fundamentals

Diversified order book of more than Rs 56000 cr

**Consistent dividend payments** 

**Digitization for sustaining future growth** 

Low leveraged financials; AA- rating & Outlook Positive

# Thank you

www.ncclimited.com