Incitec Pivot Limited



2024 HALF YEAR

FINANCIAL RESULTS PRESENTATION

Incitec Pivot Limited ABN 42 004 080 264 ASX Code: IPL OTC: INCZY



Disclaimer

SUMMARY INFORMATION

- This presentation has been prepared by Incitec Pivot Limited ("IPL"). The information contained in this presentation is in summary form and is based on the businesses currently conducted by IPL, which may be subject to change, and is provided for information purposes only. The information does not purport to be complete, comprehensive, or to comprise all the information that a shareholder or potential investor in IPL may require to determine whether to deal in IPL securities, or that would be required to be disclosed in a disclosure document under the Corporations Act 2001(Cth) ("Act"). It is to be read in conjunction with IPL's other announcements released to ASX.
- The information contained in this presentation is not investment, financial, legal, tax or other advice, nor is it an offer to sell or buy securities (or solicitation of such an offer) in any entity and is not intended to be used as the basis for making an investment decision. This presentation has been prepared without considering the investment objectives, financial situation or particular needs of any particular person. Before making any investment decision, you should consider, with or without the assistance of a financial adviser, whether an investment is appropriate considering your particular investment needs, objectives and financial circumstances. Past performance is no guarantee of future performance.
- This presentation includes the presentation of results on a statutory as well as non-statutory basis. Such non-statutory results are not audited.

DISCLAIMER

 No representation or warranty, express or implied, is made as to the fairness, accuracy, completeness or correctness of the information, opinions and conclusions contained in this presentation. To the maximum extent permitted by law, none of IPL, its directors, employees, officers, advisers or agents, nor any other person accepts any liability in connection with this presentation, including, without limitation, any liability arising out of fault or negligence for any loss arising from the use of the information contained in this presentation.

Disclaimer

FORWARD LOOKING STATEMENTS

- This presentation contains certain "forward looking statements". Forward looking words such as "expect", "would", "could", "may", "predict", "intend", "will", "believe", "estimate", "target" and "forecast" and other similar expressions are intended to identify forward looking statements. Indications of, and guidance on, future earnings, future financial position and performance (including in relation to the outlook for FY24 presented on slide 30), and the implementation of IPL's strategy, are also forward-looking statements.
- Forward looking statements, opinions and estimates provided in this presentation are based on assumptions and contingencies which are subject to change without notice, as are statements about market and industry trends, which are based on interpretations of current market conditions.
- Forward looking statements, opinions and estimates are provided as a general guide only. They should not be relied upon as an indication or guarantee of future performance. This presentation contains such statements that are subject to risk factors associated with the markets in which IPL operates, many of which are beyond the control of IPL, its officers and employees. It is believed that the expectations reflected in these statements are reasonable at this date of this presentation, but they may be affected by a range of variables which could cause actual results or trends to differ materially and may involve subjective judgments. These variables include: general economic conditions; commodity prices; exchange rates; technological changes; the geopolitical environment; the extent, nature and location of physical impacts of climate change; and government and regulatory intervention, including to limit the impacts of climate change or manage the impact of government policy in relation to the issue. There are also limitations with respect to climate scenario analysis, and it is difficult to predict which, if any, of the scenarios might eventuate. Scenario analysis is not an indication of probable outcomes and relies on assumptions that may or may not prove to be correct or eventuate.
- Such forward looking statements only speak as at the date of this presentation, and are based on information, estimates, judgments and assumptions made by or available to IPL at that date. IPL assumes no obligation to update any such information. No representation or warranty is or will be made by any individual or legal person in relation the accuracy or completeness of all or part of this presentation, or the accuracy, likelihood of achievement, or reasonableness of any forecasts, prospects or returns contained in, or implied by, the information or any part of it.
- To the full extent permitted by law, IPL disclaims any obligation or undertaking to release any updates or revisions to the information contained in this presentation to reflect any change in expectations or assumptions. Nothing contained in this presentation constitutes investment, legal, tax or other advice.

Incitec Pivot Limited ABN 42 004 080 264

ACKNOWLEDGEMENT OF COUNTRY

I acknowledge the First Peoples of the land, sea and waters across the various locations that we are living and working from today.

I pay my respects to Elders past and present.



Overview

Mauro Neves

Chief Executive Officer & Managing Director



5

Overview

What you will hear today





Safety & earnings snapshot CEO's initial areas of focus



Significantly progressing strategy & accelerating technology development



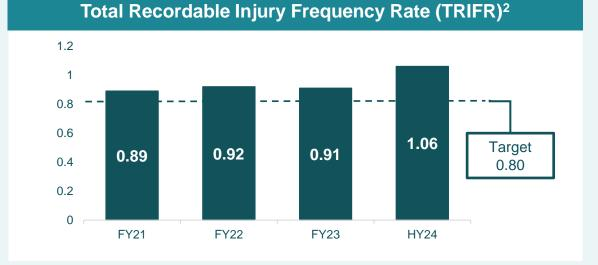
Repositioning Dyno Nobel & progressing Fertilisers separation



Group financial performance & business outlook

Safety: Our #1 priority





- Tragically, we lost a valued colleague as result of a fatal road incident on a public road
- Improved "significant event" hazard reporting
- No significant environmental incidents
- TRIFR² unacceptable targeted focus on:
 - o visible safety leadership
 - o delivering a high-performance culture
 - o focused risk management



Targeting TRIFR² of 0.80 for FY24

(1) Tier 1 and Tier 2 Process Safety Incidents as defined by the Centre for Chemical Process Safety (2) TRIFR is calculated as the number of recordable injuries per 200,000 hours worked and includes contract workers. The TRIFR result excludes Titanobel prior to 2024. The TRIFR target for FY24 includes Titanobel and is expressed as a targeted improvement against FY23.

Strategy execution delivering high quality earnings

- Strong underlying¹ earnings growth in customer facing businesses²
 - DNA +22%, DNAP +59%, Fertilisers Distribution +125%
- Explosives customer & volume growth:
 - **DNA:** improved pricing & cost discipline
 - **DNAP:** strong momentum in progressing recontracting, winning new business & roll out of new technology
- **Fertilisers:** increased margin, delivering further market growth³. Result includes an impairment of \$408m (after tax) included as an individually material item.
- Overall improvement in manufacturing reliability.
 Phosphate Hill issues addressed



(1) Underlying earnings refers to earnings excluding discontinued operations and excluding the impact on earnings resulting from movements in commodity prices and foreign exchange (2) Customer facing businesses refers to DNA Explosives (excluding WALA and AG&IC), DNAP and Fertilisers Distribution (excluding Fertilisers Manufacturing) (3) Refers to Fertilisers Distribution business (4) Including IMIs totalling a loss of \$312m (after tax). HY24 IMIs relate to a non-cash write down of the carrying value of the Fertilisers business (\$408m after tax), costs associated with the separation of the Fertilisers business (\$3m after tax) and a gain on the sale of WALA (\$98m after tax). (5) EBITDA excludes IMIs. (6) Return on invested capital, calculated as 12 month rolling Net Operating Profit After Tax, excluding individually material items/13 month rolling average operating fixed assets and intangible assets and operating net working capital. (7) Refer to IPL's FY23 results release dated 13 November 2023, and IPL's 2023 Notice of AGM dated 20 November 2023, for details of the on-market buyback program. Although it is IPL's current intention to complete the buybacks, any purchases under the program remain at the discretion of the Company. See further slide 29 below.

Incitec Pivot Limited

Strong underlying performance

Dyno Nobel Americas¹

EBIT: A\$95M (pcp. A\$87M) US\$62M (pcp. US\$58M)

- Solid growth in Metals & Chile
- Explosives EBIT margin 11.8% (up 1.2 percentage points)
- Notable uplift in manufacturing reliability
- Strong pricing discipline
- Cost control maintained
- Realise WALA offtake benefits

Production: Cheyenne reliability LOMO reliability Capex US\$41m ROIC (including/excluding goodwill) 5.3% / 7.5% **Dyno Nobel Asia Pacific**

EBIT: A\$108M (pcp. A\$79M)

- Record 1H EBIT
- EBIT margin 15.1% (up 4.5 percentage points)
- Recontracting substantially complete: BMA expanded
- Healthy growth in technology: innovative tech partnerships
- Titanobel delivering real opportunities in EMEA



Incitec Pivot Fertilisers

EBIT: A\$10M (pcp. A\$108m)

- Distribution:
 - Record 1H EBIT²
 - Market share & margin growth
- Phosphate Hill:
 - Reliability taskforce
 - All known issues addressed
 - Reliability: Jan 88%, Mar 81%
- Gas costs down from FY23. However, risks remain

Production: Phosphate Hill reliability

CapexA\$74mROIC (including/excluding goodwill)2.7% / 3.0%

(1) Excluding WALA. EBIT including WALA was US\$100m (A\$154m) (2) Highest earnings since IPL began reporting Distribution as a separate line item in 2017

CEO's initial areas of focus

Dyno Nobel: Build on rich history & transform Global Explosives business

Fertilisers:

Manage business for separation. Address manufacturing issues



Portfolio management



Advancing customer centric technology



Commercial & operational discipline



Safety & decarbonisation



People, culture & capability

Portfolio management



Portfolio adjustment

Update on Structural Separation of Fertilisers Business¹

- Advanced negotiations
- Counterparty PT Pupuk Kalimantan Timur (PKT), one of the largest urea, ammonia and NPK fertiliser producers in Asia
- Transaction remains incomplete²
- Completion would be subject to customary conditions precedent, including FIRB³ approval
- Subject to completing any binding sale agreement, PKT has stated an intention to:

 continue to supply fertilisers to the Australian market
 support the retention of IPF's workforce
 grow IPF's business in Australia
- The on-market buyback program⁴ remains on hold while negotiations continue

"We understand our shareholders, employees and other stakeholders are keen to see an outcome and the team is focused on concluding the process as soon as possible." - MAURO NEVES, CEO & MANAGING DIRECTOR

⁽¹⁾ Further details are provided in IPL's ASX release dated 16 May 2024. (2) The transaction remains incomplete, and subject to the parties agreeing and executing final binding transaction documentation. There is no certainty or guarantee that a final agreement will be reached and entered into, or that any potential transaction will be completed. (3) Foreign Investment Review Board (Australia). (4) Refer to IPL's FY23 results release dated 13 November 2023, and IPL's FY23 Notice of AGM dated 20 November 2023, for details of the on-market buyback program

Delivering customercentric technology





Drill to Mill – Dyno Nobel's Connected Bench

Site specific

blast design

Nobel Fire

Key differentiation points:

- Highest fidelity outcome modelling
- Interoperability with customers' existing systems
- Freedom to select monitoring hardware & sensors

Other key initiatives

Selected examples:

- Electric Delta E[™] Mobile Processing Units
- Decarbonised emulsions
- Mechanical gassing
- · Automation of initiating systems manufacturing

Technology Pipeline

- 31 projects under development
- 6 at launch & monitor stage
- 14 more projects in pipeline for end FY25

CONNECTED BENCH



Automated loading Delta E variable density

Accurate placement

Reliable and precise timing


oading Optimised blast e density outcomes

Improved mill throughput and energy efficiency



Industry leading technology focused on customer solutions

Innovation continues to drive customer value & earnings growth



DNAP

- Key customers retained & expanded with well-developed pipeline of new customers
- Partnership built on innovative, value creating technology:
 - Safety & sustainability improvements 0
 - Productivity improvements 0
- Increased development & adoption of Dyno Nobel technology

DNA – Customer case study

AT A GLANCE

\$58.1 MILLION IN VALUE ADDED

> **15% INCREASE IN MILL** THROUGHPUT

5-10% INCREASE IN -1/2" SIZE FRACTION





TITAN 5000G + ΔE²

DIGISHOT PLUS 4G COMMANDER

"We hit new throughput milestones at the concentrator in the second half of the year, averaging above 100% met table rates consistently for the first time ever."

- SITE GENERAL MANAGER

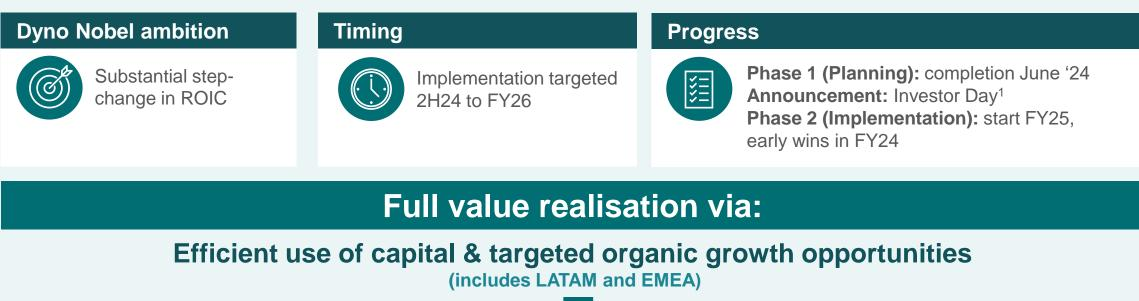
Delivering commercial & operational discipline

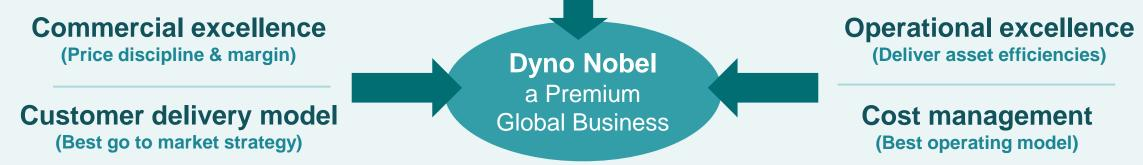




Dyno Nobel Global Business Transformation

Building on our foundations to achieve greatness



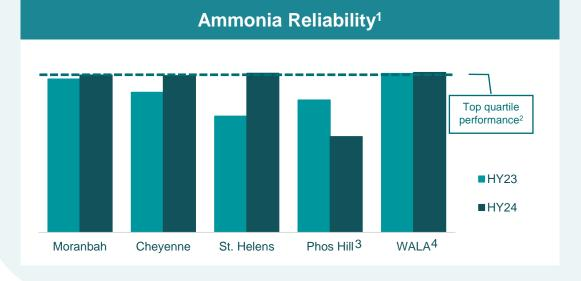


Incitec Pivot Limited INNOVATION ON THE GROUND

Group Manufacturing Reliability

Global Performance Update

- Target: consistent & sustainable production
- Turnaround strategy: successfully executed
- Technical support: deployed in regions
- Capital allocation: based on strategy, risk & return
- Operational excellence: increased assurance / governance



IPF Case Study / Update

Taskforce: Phosphate Hill

- Focused on Plant, People & Process
- Refreshed site leadership team
- Air compressor & Mt Isa drying tower addressed
- Record production in January, strong run post flood

February floods:

- Effective BCP mitigated potential impacts
- Plant safety maintained
- Temporary storage & road transport activated
- Plant production optimised during disruption

Outlook production of 730kmt – 770kmt maintained

(1) Actual performance is calculated using the Phillip Townsend Associates (PTA) Global Ammonia plant benchmarking definition. (2) Top quartile performance as assessed by the PTAI (Phillip Townsend Associates) benchmark data from 2019. (3) Ammonia performance at Phosphate Hill in Jan-24 = 88.1% and in Mar-24 = 89.2%. Depending on production mix, ammonium phosphate production can be optimised at ammonia production rates below 95%. (4) HY24 period for WALA is Oct-23 to Nov-23. Plant was sold on 1 December 2023.

Decarbonisation

Our decarbonisation pathway

1H24 Progress

\$20m Moranbah tertiary abatement completed:

- ~200,000 tCO2e p.a.
- 7% reduction in operational GHG

LOMO tertiary abatement:

- Approved for installation in 2025
- Approximately 500,000 tCO2e p.a.
- 19% reduction in operational GHG

Scope 3 Greenhouse gas:

- Electric vehicle MPU customer trials shortly
- Expansion of Delta ETM sales¹
- Growth in liquid fertilisers & EEF² sales



People, culture & capability



Incitec Pivot Limited INNOVATION ON THE GROUND



HIGH PERFORMANCE ORGANISATION





Number One Priority





Empowered Ownership

A high-performance organisation aligned to our values to support our ambition

Investing in People, Culture & Capability

Treat the Business as your Own

Accountability, Honesty, Integrity





Proactive Continuous Improvement

Group financial results

Paul Victor

Chief Financial Officer



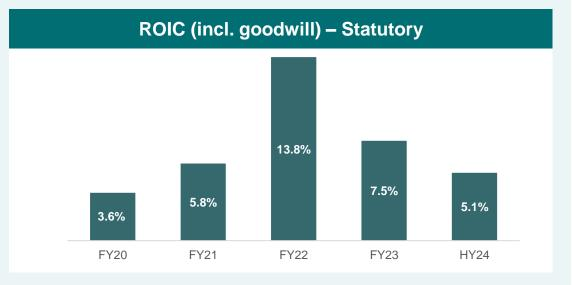
Group Statutory Results

IPL Group (\$M)	HY24	HY23	Change
Revenue	2,461	3,055	(19%)
EBITDA excl. IMI	425	724	(41%)
EBIT excl. IMI	249	552	(55%)
IMIs ⁽¹⁾ after tax	(312)	(8)	(nm*)
(Loss)/Profit After Tax after IMIs	(148)	354	(142%)

* Not meaningful

Key Metrics	HY24	HY23	Change
Cash generated from operating activities	(18)	148	(112%)
Capital expenditure	183	227	19%
Earnings per share excluding IMIs (cents)	8.4	18.6	(55%)
Dividend per share incl. special dividend (cents)	14.5	10.0	45%
ROIC (incl. goodwill) ²	5.1%	12.8%	(7.7%)
ROIC (excl. goodwill) ³	6.8%	19.2%	(12.4%)

- Headline results reflect major portfolio restructuring
- IMIs include:
 - the impairment of the Fertilisers business
 - partially offset by the gain on sale of WALA
- After re-basing⁽⁴⁾, earnings up 18% with growth in all customer-facing businesses

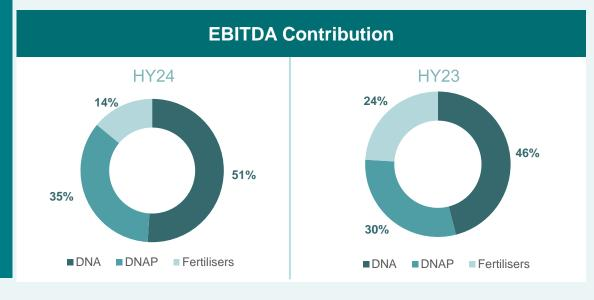


(1) Individually material items (2) ROIC calculated as NPAT excluding interest and IMIs over the 13-month average total invested capital, including goodwill. (3) ROIC calculated as NPAT excluding interest and IMIs over the rolling 13-month average capital employed (excluding goodwill). (4) Refer to IPL's ASX Half Year results announcement dated 16 May 2024 for further details of the re-basing items.

Normalised Group earnings

IPL Group (\$M)	HY24	HY23	Change
Dyno Nobel Americas	154	126	22%
Dyno Nobel Asia Pacific	108	68	59%
Fertilisers	10	43	(77%)
Corporate and other	(23)	(26)	12%
Total EBIT (excl IMIs)	249	211	18%
Total EBITDA (excl IMIs)	425	369	15%

Re-based¹



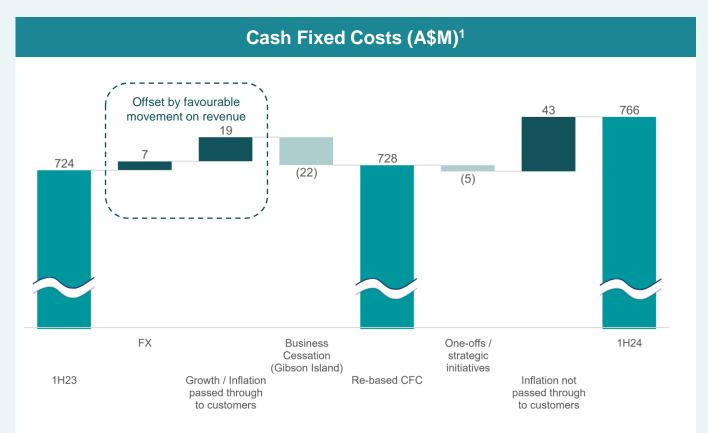
Strong underlying earnings in customerfacing businesses

- Group: EBIT up 18% after adjusting for WALA sale, Gibson Island closure and commodities / FX impact
- **DNA:** Price discipline and cost management driving growth. Manufacturing reliability improved
- **DNAP:** Customer wins, re-contracting and technology progress drive record 1H earnings
- Fertilisers: Strong margins and market share growth drive record 1H result for Distribution. Phosphate Hill interruptions addressed

(1) Business unit EBIT numbers have been adjusted to re-base HY23 for the sale of WALA, the closure of Gibson Island and for changes to commodity prices and foreign exchange rates. Refer to IPL's ASX Half Year results announcement dated 16 May 2024 for further details of the re-basing items.

Cash Fixed Costs

Increase in Cash Fixed Costs driven by business growth & inflation

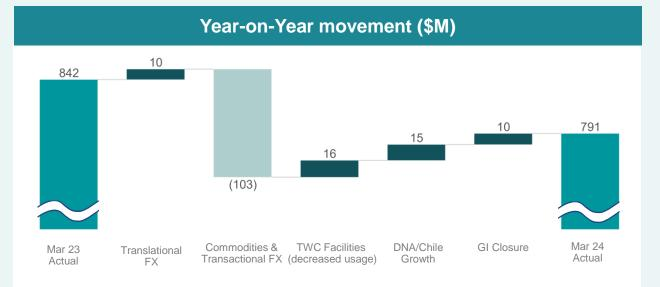


- Above inflationary increases partially mitigated through cost pass throughs & saving initiatives
- Reset of cost base is a key objective of the business transformation initiative
- Dyno Nobel's EBITDA as % of CFC improved to 60% in 1H24 (56% in pcp.)

Actions through business transformation underway to address cost base

Working capital

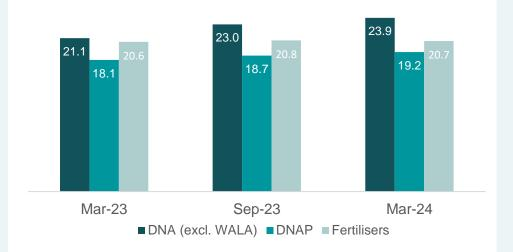
Underlying working capital unwind in line with lower commodity prices. Further reduction in underlying levels a focus in FY24.



Focused working capital management:

- TWC is a key workstream of business transformation project
- DNAP: growth in international businesses
- DNA: Investing in growth and ensuring reliable supply to customers
- Fertilisers: TWC impacts from Phos. Hill disruptions well managed

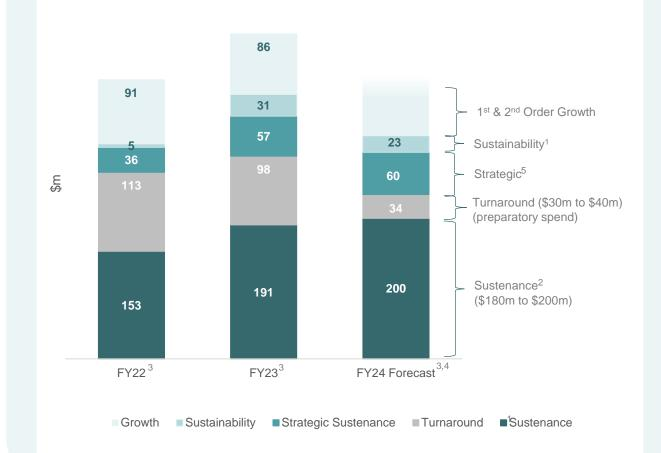
Trade Working Capital as a % of sales¹



Underlying working capital	Mar-23	Sep-23	Mar-24
Inventory as % of sales ²	17.7%	18.8%	18.9%
Days sales outstanding ³	45	48	49
Creditor days ⁴	48	50	50

Investing for growth & quality earnings

Commitment to ongoing effective sustenance investment & reduced turnaround spend in FY24

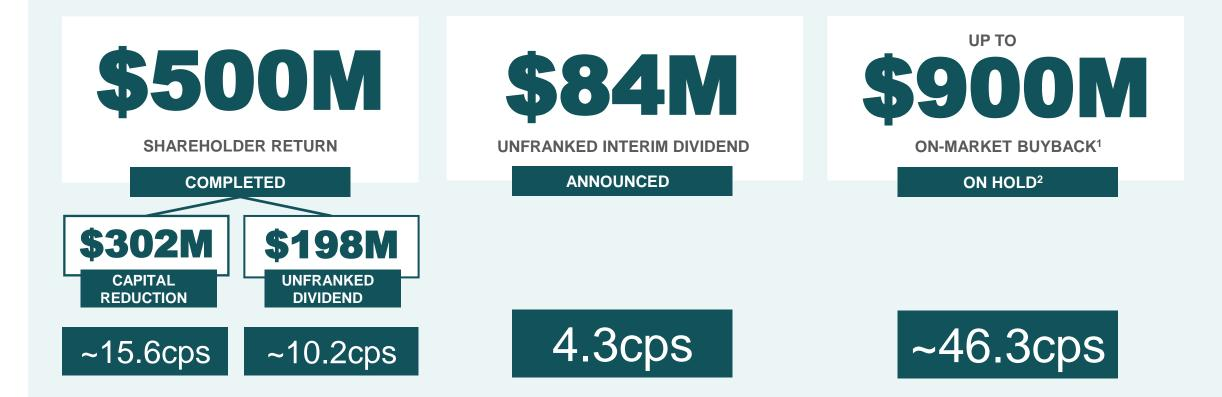


- Sustainable ROIC mindset when deploying capital
- Spend informed by asset management plans evidenced in higher reliability
- Lower turnaround spend in FY24
- Sustainability capital Moranbah N2O abatement successfully implemented

(1) Sustainability capital return > WACC. (2) Explosives sustenance capital (excluding WALA) of \$120 to \$130 million and Fertilisers sustenance capital of \$60 to \$70 million. (3) Excludes WALA.



Significant Capital Return Program



Completed and planned capital returns equivalent to ~26% of issued capital³

(1) The timing and value of shares purchased and other matters relating to the conduct of the buyback will depend on prevailing market conditions, and IPL reserves the right to vary, suspend or terminate the buyback program at any time. (2) On-market buyback remains on hold while negotiations for the sale of the Fertilisers business continue. (3) Based on a share price of \$2.82 per share (closing price 15 May 2024)

Positive FY24 outlook remains unchanged

Dyno Nobel



Positive earnings outlook unchanged, supported by:

- Market growth
- Margin enhancement from technology
- Transforming operating model
- Enhancing working capital management

DNA Explosives EBIT growth of mid to high single digits¹

DNAP expected to exceed previous record earnings level² with recontracting substantially complete



Earnings outlook remains positive, supported by:

- Accretive market share gains in the Distribution business
- Focused investment to deliver future reliability at Phosphate Hill
 - Phos. Hill production of 730-770kmt (unchanged)
 - Gas supply: additional costs for FY24 expected to decrease by ~\$30m³

Continued underlying⁴ EBIT growth expected – Favourable second half skew

(1) Excluding any impact from the WALA off-take agreement. Refer to page 18 of IPL's HY24 Profit Report for further details on the outlook for DNA (2) Record earnings refers to base business excluding Titanobel (3) Compared to FY23 \$79m cost of shortfall gas at Phosphate Hill (4) Underlying earnings refers to earnings excluding discontinued operations and excluding the impact on earnings resulting from movements in commodity prices and foreign exchange

Future pathway



Outlook

Incitec Pivot Limited INNOVATION ON THE GROUND

Significant growth potential for Dyno Nobel

Customer & service driven



- Strong opportunity to drive growth across Q&C & future facing minerals
- Market leading, customer centric tech:
 - ✓ Agreements extended with Fortescue in WA and BMA in Qld
 - ✓ Will become sole North American provider to leading global miner
- Increasing ability to service clients globally
- Manage Fertilisers distribution network to deliver margin & market share growth

Margin enhancements



- DNAP re-contracting near complete
- WALA margin benefit retained in DNA
- Differentiated products, services & technology
- Debottleneck Moranbah (FY25) & progress LOMO opportunity
- Phosphate Hill taskforce to deliver reliability improvements & capital efficiency

Transformational



- Transform to a global operating model
- Expand footprint in EMEA and LATAM
- Accelerate investment to develop next generation technology
- Assess partnerships that can deliver long term earnings potential
- Earn the right to grow before evaluating inorganic investments
- Progress Fertilisers sale process

Well positioned to deliver attractive and sustainable shareholder value

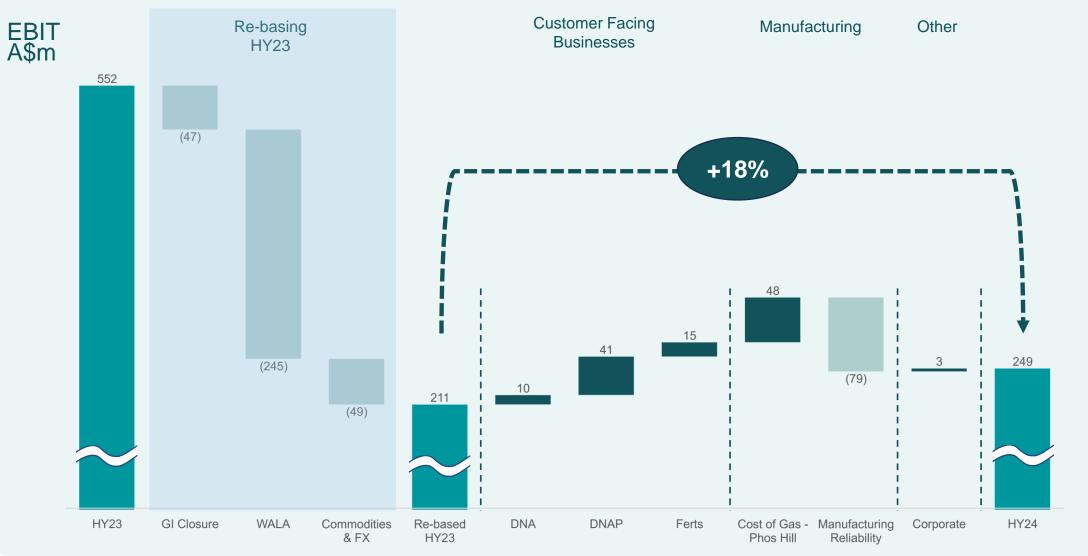
Questions & Answers



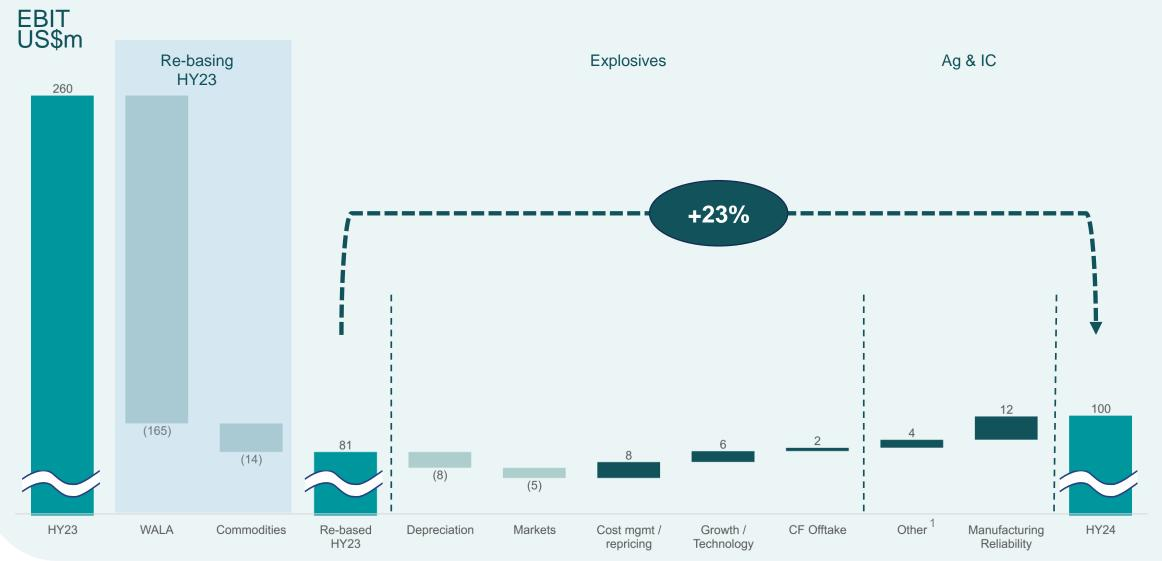
Appendix



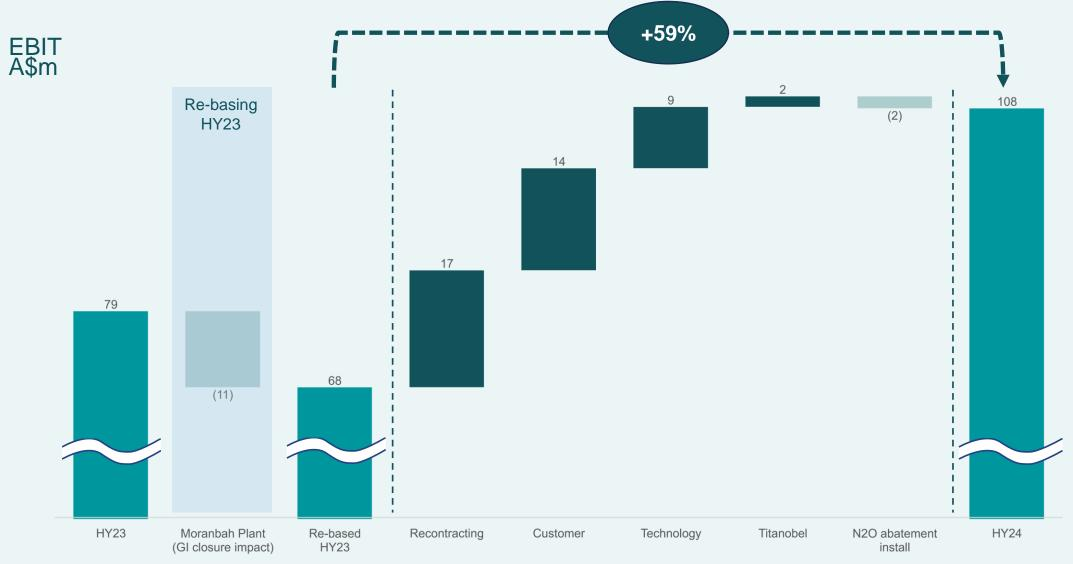
Group Result



Dyno Nobel Americas



Dyno Nobel Asia Pacific



Fertilisers Asia Pacific



Incitec Pivot Limited INNOVATION ON THE GROUND

Individually Material Items

Fertilisers Business:

Non-cash write down of the Fertilisers business:

- Pre-tax = \$498m
- After-tax = \$408m

Separation costs:

Costs incurred to optimally position IPF for standalone operations:

- Pre-tax costs = \$4m
- After tax costs = \$3m

Gain on sale of WALA:

- Headline price = US\$1.6b
- Value of offtake agreement = US\$303m
- After tax cash proceeds = US\$830m
- Profit on sale (after tax) = A\$98m (including accounting adjustments for Goodwill write-off and FCTR release)



Turnaround schedule

Plant	FY24	FY25	FY26	FY27	FY28	FY29	FY30
Phosphate Hill, Qld							
Cheyenne, WY							
Moranbah, Qld							
St Helens, OR							